# Questionnaire

#### **BNA Series Magnetic Level Indicator**

#### **BZG Series Level Chamber**

Company	Date
Name	Phone
Department	Mobile
Address	Fax
	E-mail

# Design conditions

Process liquid Minimum Spec. Gravity Design Pressure **High Vibration** Interface Operating Pressure Capability to boil or flash Interface Spec. Gravity Design Temperature **ASME** Operating Temperature B 31.3 B 31.1

### Design information

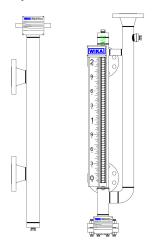
Center to Center Indicator Dimension (if other than C to C) Chamber Material **Process Connection** Welded Threaded Flanged **Chamber Rating** Vent or Drain Size Indicator Style Metric Imperial

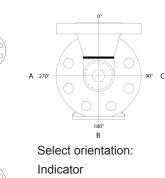
# **Optional Output**

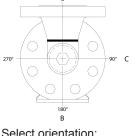
Transmitter Reed Switch **Dry Contact** Magnetostrictive Reed Other (please specify) Other (please specify)

### **Testing and Documentation**

Hydrochart X-Ray Butt Welds NACE 100 % Final 10% Spot **Hydrotest Certificate** PMI Third Party PMI CRN Dye Pen Fillet Welds Material Certification Visual Other







Transmitter Switches

**Submit** 

Notes:

**Print** 

05/2015 Page 1 of 1

